

Perfectly Located

- Strategically located within walking distance to Marina Bay Sands, Singapore's heritage Chinatown area and nearby corporate offices
- Located from levels 32 to 46,
 The Westin Singapore offers panoramic views of the city skyline and the South China Sea
- Measuring 40 to 50 sqm, the lead-in guest rooms of The Westin Singapore is one of the most spacious in the city, featuring floor-toceiling glass windows, walk-in wardrobe, rain shower, the signature Heavenly[®] Bed and Heavenly[®] Bath amenities







Cultural Activities

Local Attractions

Family and Children's Activities

Cloud Forest, Gardens by the Bay	5-minute drive	Chinatown	10-minute walk
Singapore Zoo	29-minute drive	Asian Civilizations Museum	5-minute drive
Singapore Flyer	5-minute drive	National Museum of Singapore	8-minute drive
Universal Studios Singapore	8-minute drive	Esplanade – Theatres on the Bay	5-minute drive
Lau Pa Sat	Just a stroll away	Singapore Philatelic Museum	8-minute drive
Shopping		Reflections at Bukit Chandu	15-minute drive
ION Orchard	16-minute drive	Malay Heritage Centre (MHC)	10-minute drive
TANGS	18-minute drive	Local Things to Do	
The Shoppes at Marina Bay Sands	5-minute drive	Sentosa	8-minute drive
Raffles City Shopping Centre	5-minute drive	River Safari	29-minute drive
Mandarin Gallery	12-minute drive	HarbourFront Cruise and Ferry Terminal	8-minute drive

Westin[°]

Guestrooms

ROOMNAME	QUANTITY	AREA SQ. METER
GUEST ROOM (KING)	97	40 - 50
GUEST ROOM - MID FLOOR (KING / DOUBLE)	114	40 – 50
LARGE ROOM (KING)	28	46
GUEST ROOM - HIGH FLOOR WITH CLUB ACCESS (KING / DOUBLE)	50	40 - 50
JUNIOR SUITE (KING / DOUBLE)	2	66 – 70
EXECUTIVE SUITE (KING)	11	66 – 74
HARBOR VIEW SUITE (KING)	2	125
PRESIDENTIAL SUITE (KING)	1	242
	305	



Inspired Meetings

To fuel ideation before, during and after meetings, our Bright Breaks offer meaningful opportunities to refresh and recharge, whether with an energizing activity or a beneficial snack.

From intuitive tools that help planners book meetings with ease to a free personalized website where attendees can make reservations and access documents via a custom URL, our hotels and resorts offer a variety of personalized services designed to ensure a unique and effortless experience.



Dynamic Details

The hotel offers a total of 10 meeting rooms, inclusive of 2 ballrooms, and over 1,300 square meters of event space for productivity and focus. The 600-square-meter pillar-less Grand Ballroom accommodates up to 600 guests in a theatre setting.

Clear thinking begins with Westin meetings, helping planners and guests stay focused with spacious, open rooms, essential amenities and nutritious Bright Breaks curated with guests' wellbeing in mind.

In addition, we have a variety of adaptable spaces and unique meeting areas, including Cook & Brew, as well as our Boardroom with floor-to-ceiling windows boasting natural daylight and stunning views of Singapore - all designed to inspire the interactive exchange of ideas.



Westin[®]

Responsible Practices

At Westin, we endeavor to minimize our impact on the environment. We've implemented an initiative that empowers planners and attendees to make an active difference in the communities they serve through ladal involvement, donations through partnerships and sustainable meeting practices.

Seamless Service

Let us take care of the details with services like the Concierge, laundry and dry cleaning, business center, and self-parking.




Capacity Charts

FUNCTION ROOM	TOTAL SQ. METERS	DIMENSIONS (L x W) (METERS)	CEILING (METERS)	THEATRE	CLASSROOM	CONFERENCE	U-SHAPE	HOLLOW	RECEPTION	BANQUET
LEVEL 3										
GRAND BALLROOM	600	45.3 x 12.6	6.1	600	300	144	180	140	520	320
BALLROOM 1	400	29.5 x 12.6	6.1	350	200	90	126	90	340	200
BALLROOM 2	200	15.8 x 12.6	6.1	140	72	36	39	54	180	100
FOYER	288		6.1	192	NA	NA	NA	NA	200	100
MEETING ROOM 1	40	7.9 x 5.4	2.4	24	12	12	9	12	20	10
MEETING ROOM 2	45	8.4 x 5.4	2.4	32	24	18	21	18	25	20
MEETING ROOM 3	45	8.4 x 5.4	2.4	32	24	18	21	18	25	20
MEETING ROOM 2 & 3	90	16.8 x 5.4	2.4	60	36	42	45	48	50	50
MEETING ROOM 4	65	9.5 x 9.1	2.8	70	48	24	30	36	50	50
MEETING ROOM 5	100	13.5 x 7.6	2.4	80	54	30	36	36	70	60
LEVEL 35										
MEETING ROOM 6	42	9.4 x 4.5	2.6	30	18	18	15	18	15	10
MEETING ROOM 7	44	7.6 x 6.0	2.6	21	18	12	15	12	15	10
THE BOARDROOM	65	7.9 x 6.0	2.6	NA	NA	19	NA	NA	NA	NA
LEVEL 33										
COOK & BREW	496	NA	5	NA	NA	NA	NA	NA	150	88


Floor Plans





Westin[°]












GUEST ROOM - HIGH FLOOR WITH CLUB ACCESS (KING / DOUBLE)







PRESIDENTIAL SUITE (KING) with dining room, living room, and a private gym featuring a treadmill, stationary bicycle, and free weights




Westin Club Lounge

EAT WELL SEASONAL TASTES (ALL-DAY DINING), COOK & BREW, LOBBY LOUNGE

None in the local

1.00





AN AWARD-WINNING SPA SANCTUARY WITH SIX PAMPERING TREATMENT ROOMS INCLUDING A COUPLE SUITE

WestinWORKOUT[®] Fitness Studio OPEN 24 HOURS, FEATURING STATE-OF-THE-ART FITNESS EQUIPMENT BY TECHNOGYM

